

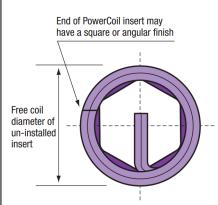
Insert Part Number		3520-5.00X1.0DSL
Insert Thread Form		Metric Coarse
Nominal Thread Size		M5 X .8
Insert Length Q (installed)	D	1.0D
Insert Length Q (installed)	mm	5.000
Insert Material		304 Stainless Steel
Insert Coating/Plating		-
Military Standard	#	MA3329-105
National Aerospace Standard	#	
Federal Stock	#	-
National Stock / NATO	#	-

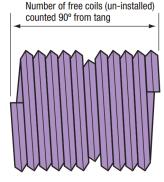
Optimum thread performance with Wire Thread Inserts is achieved when the inserts are installed 1/2 to 1 pitch below the surface of the tapped hole. This means that the actual length of an installed insert is equal to dimension Q less 1/2 to 1 pitch. Dimensions S and T allow for tap end clearance of intermediate taps. When using Bottoming and Spiral Flute Taps these dimensions maybe reduced by an amount equal to 2 thread pitches. Any countersink depths must be added to these dimensions.

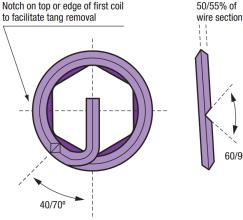
COMPATIBLE POWERCOIL INSTALLATION AND REMOVAL TOOLS		
TOOL TYPE	Part #	
Hand Installation Tool	-	
Tang Break Tool	3500-TB8	
Removal Tool	3500-RT2	
Machine Installation Tool	3520-5.00MIT	
Mandrel Installation Tool	-	
Captive Prewinder Tool	3520-5.00HIP	
Non-Captive Prewinder Tool	-	
Spring Loaded tang Break Tool	3500-STB6	
Pneumatic Front end assembly (FEA)	3520-5.00MIP	
FEA Mandrel	3520-5.00MIPM	
FEA Nozzle	3520-5.00MIPN	
Pneumatic Tool	3500-MIP1	

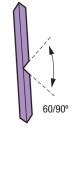
powercoil.com.au

PowerCoil is a registered trademark of Bordo International Ptv Ltd Australia

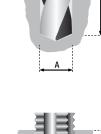


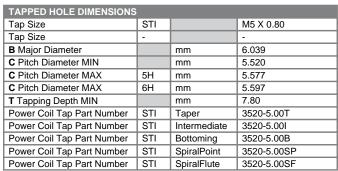


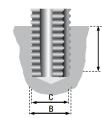




DRILLED HOLE DIMENSIONS INTERMEDIATE/PLUG TAP			
Drill Size	mm	5.20	
Drill Part Number		2007-5.20	
Drill Size inch	inch	13/64	
Drill Part Number inch		2006-13/64	
A Minor Diameter inimum	mm	5.173	
A Minor Diameter maximum	mm	5.333	
S Drilling Depth minimum	mm	8.60	







IMPORTANT The success of any drilling and tapping operation is dependant upon many factors -type of material being cut, cutting speed, coolant, equipment being used - and it is not possible to give specific drill sizes for each material. Drill sizes shown are recommendations only and PowerCoil would strongly suggest that independent testing be performed for specific and critical applications. When using wire thread inserts it is important that the drilling and tapping diameters and lengths shown are adhered to.

The figures outlined in these tables encompass effective free coil tolerances for most globally recognized standards and manufacturers, including those of reduced diameter wire thread inserts.

Number of Free Coils – the number of coils on an un-installed insert counted along the insert length 90° from the tang.

